

Disclaimer



Emaar Malls PJSC gives notice that: The particulars of this presentation do not constitute any part of an offer or a contract.

Given that the presentation contains information based on forecasts and roll outs, all statements contained in this presentation are made without responsibility on the part of Emaar Malls PJSC, their advisors, or members of Emaar Group (including their directors, officers and employees).

None of the statements contained in this presentation is to be relied upon as a statement or representation of fact.

All parties must satisfy themselves as to the correctness of each of the statements contained in this presentation.

Emaar Malls PJSC and members of the Emaar Group do not make or give, and neither members of the Emaar Group nor any of their directors or officers or persons in their employment or advisors has any authority to make or give, any representation or warranty whatsoever in relation to this presentation.

This presentation may not be stored, copied, distributed, transmitted, retransmitted or reproduced, in whole or in part, in any form or medium without the permission of Emaar Malls PJSC.



Investment Rationale

Business Overview

Business Strategy & Outlook

Q1 2019 Results Update

Annexure





Emaar Malls at a Glance



Owns & Operates 36³ Retail Assets with GLA of 6.7 Mn sq. ft.

High Operating Margin EBITDA Margin² – 81.5%

Owner of The Dubai Mall – Most Visited Mall in the World



136 Mn Footfall (CAGR¹ 5%) 93% Occupancy Rate

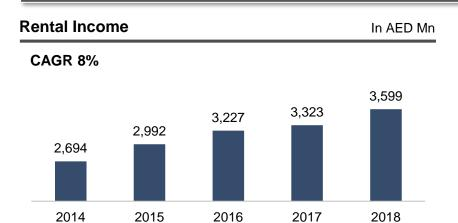
Annual Gross Rental Income AED 3,599 Mn (CAGR¹ 8%)

Omnichannel Presence through Namshi Revenues 50% CAGR¹ NMV 52% CAGR¹

Strong Performance Track Record

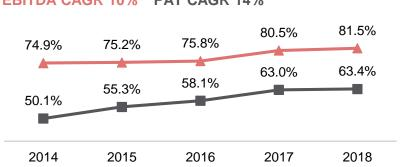


Emaar Malls Delivered Consistent Growth in Challenging Market Environment over 2014 to 2018



EBITDA CAGR 10% PAT CAGR 14%

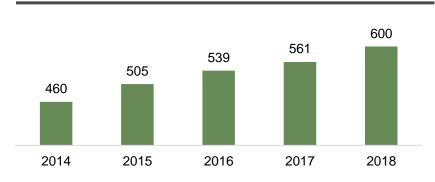
EBITDA & PAT Margin % 1



Robust Growth in Footfalls...



Along with Steady Increase in Avg. Rent psf. (AED)



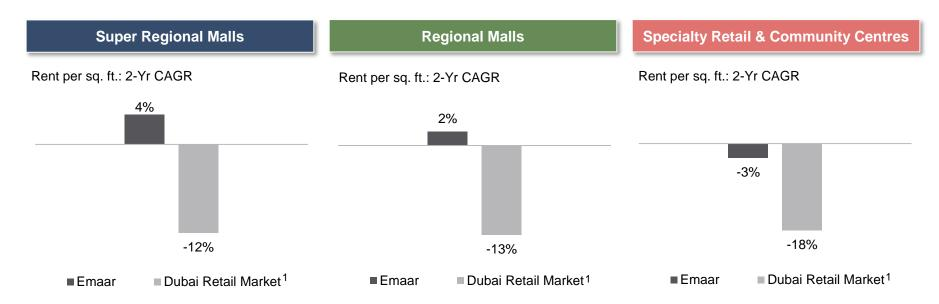
Consistently Outperformed the Retail Market



Emaar Malls Outperformed Dubai Retail Market over 2017-2018

Retailer's Flight to Quality - Emaar Malls are the top choice for retailers in a difficult environment

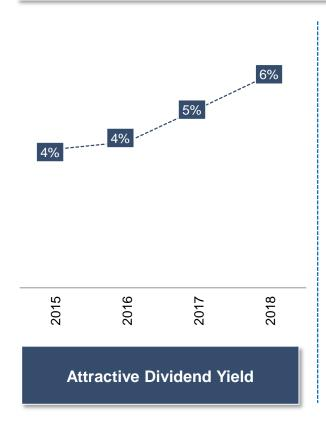
- ✓ Well-established presence, superior positioning, strong footfalls
- ✓ Benefits of Emaar's integrated master developments protection, convenience and proximity

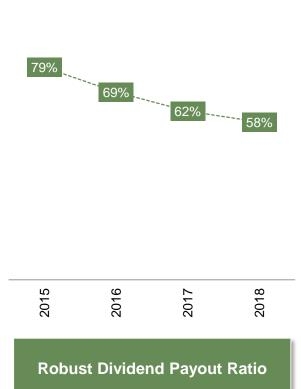


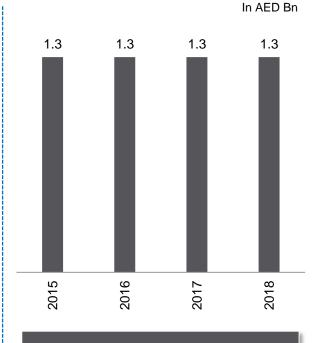
Healthy Dividend Payout



Strong Track Record and Proven Expertise To Generate Healthy, Predictable And Sustainable Returns







AED 5.2 Bn Cumulative Dividends declared over 2015-2018

Comfortable Leverage and Credit Profile



Solid Credit Profile with very Comfortable Leverage and Significant Debt Coverage

AED Million	Dec 2018	Mar 2019
Debt	3,924	3,833
Cash	266	240
Net Debt	3,658	3,594
Equity	17,408	17,965
Total Assets	24,132	24,186
NAV (Fair Value)	48,156	48,884

Key Ratios	Dec 2018	Mar 2019
Debt / NAV	0.08	0.08
Debt / Equity	0.23	0.21
Debt / Total Assets	0.16	0.16
Net Debt / EBITDA ¹	1.27	1.23
EBITDA / Interest ²	8.91	9.66

Available Undrawn Facility as on Mar-19:

• USD 1.7 Bn (AED 6.2 Bn)

Debt Maturity (Borrowing Cost %):

- 3- Year RCF: obtained in Dec-18; Borrowing Rate: 3M LIBOR + 1.25%
- Sukuk: maturing in June 2024; Borrowing Rate: 4.564%

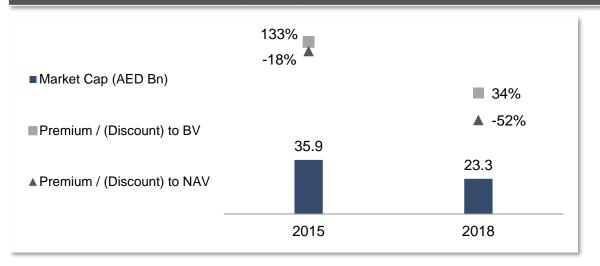
Credit rating:

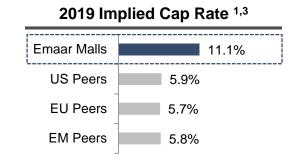
• BBB-/Baa2

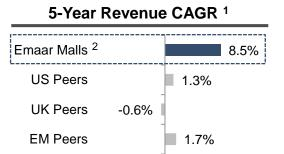
Best-in-Class Retail Assets, Trading at Discount to NAV

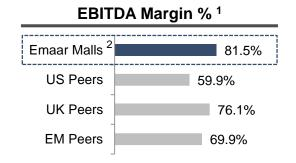


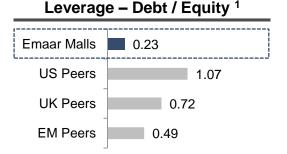
Emaar Malls is Trading at Significant Discount to its NAV despite Superior Financial Metrics













Preferred Gateway to Dubai's Consumerism for Aspiring Retailers and Brands



Diverse Retailing Formats with Superior Design & Architecture

- Super-regional malls, regional malls, specialty retail, community retail
- Cater to retailers & brands of different size, scale and offerings
- Differentiated mall design, efficient sizing and zoning
- Experienced property management

Strong Positioning & Established Presence

- Prime urban location, strong local market positioning, robust footfalls
- Mature catchment created by Emaar's integrated master developments
- Better connectivity and convenience
- Diverse category mix and tenant mix evolving with customer and retailer needs

Experiential Retailing Along with Leisure & Entertainment

- Augmented retailing experience
- Wide range of choice across aspirational brands, product categories, F&B, leisure
- Diverse family & entertainment attractions
- Regular marketing / activation events to enhance customer engagement
- Ongoing upgradations in movie experience with platinum suite

Established Portfolio with Diverse Retailing Formats...



Retail Assets	Division	Total GLA ('000 sq. ft.)	Location & Catchment	Key Highlights
The Dubai Mall (Incl. FAE)	Super Regional Mall	4,265	 Downtown Dubai – 500 acre flagship mega- development Situated next to Burj Khalifa 	 World renowned shopping & entertainment destination 1,200+ stores, leading retailers, marquee global brands Major tourist attractions – At The Top, Dubai Aquarium & Underwater Zoo, KidZania, Reel Cinemas, VR Park, Ice Rink
Dubai Marina Mall (Incl. Pier 7)	Regional Mall	420	Dubai Marina – 1,500 acre master integrated development	 140+ outlets, high street fashion brands, aspirational boutique fashion, 6-screen Reel Cinemas, 7-storey Gourmet Tower (Pier 7)
Souk Al Bahar	Speciality	212	Situated next to the Dubai Fountain and Burj Khalifa	Arabesque fine dining, shopping, entertainment experience
Gold & Diamond Park	Retail	529	Located on prime Sheikh Zayed Road	Destination for world's finest gold & diamond jewellery & accessories
Other Centres (29 centres)	Community Integrated Retail	1,285	Emaar's residential developments	 Facilities and offerings for residents Neighbourhood venue for convenience shopping, dining and social interaction

...With an Appealing Design & Architecture











... Complemented by Fascinating Entertainment Avenues











Largest virtual reality park - 75,000 sq. ft.







Dubai Ice RinkOlympic-sized ice-skating & events venue

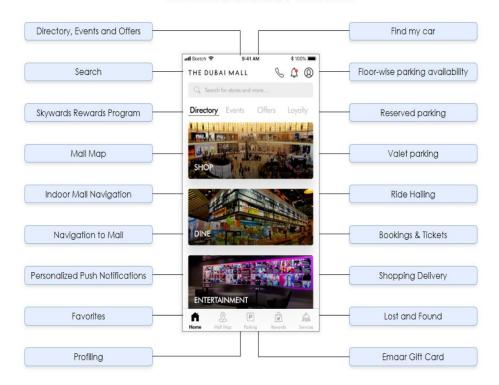
Focus on Digitalisation for Enhanced Customer Service...



THE DUBAI MALL APP FEATURES

Digital Initiatives taken at The Dubai Mall –

- ✓ New app introduced in 2018
- ✓ Complimentary Delivery Service
- Leveraging customer data analytics to better understand customer buying behaviour, taste and preferences



YOU SHOP. WE DELIVER.



Complimentary Delivery Service

Call 800-DUBAIMALL or enquire at The Dubai Mall Guest Services Desk for more details

DUBAI MALL

...With Active Marketing Events for Better Customer Engagement





Emirates Skywards Miles Loyalty Program at The Dubai Mall

- Members 104 k
- Spend captured since inception AED 1,130 Mn
- Number of transactions since inception 782 k
- Number of miles awarded since inception 429 Mn

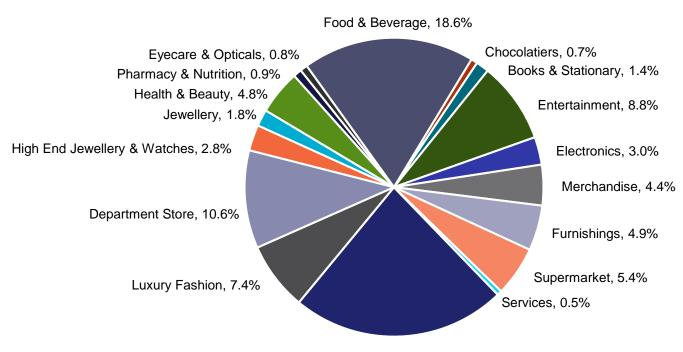


Diversified Tenant Mix & Category Mix...



Diverse Retailers And Marquee Brands With Many Having Exclusive Presence At Emaar Malls

2018 Category Mix - % GLA

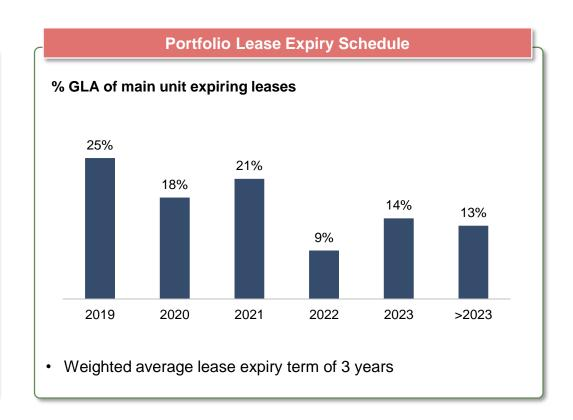


Active Tenant & Space Management with Healthy Lease Renewals...



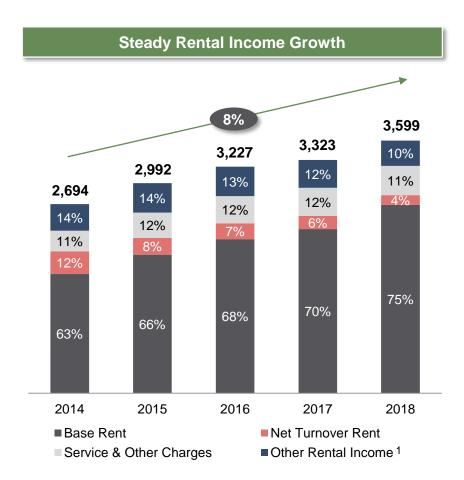
Active Tenant Management

- Meet changing retail trends and evolving consumer needs
- Offer innovative & fresh retail concepts
- Tenant re-zoning & re-sizing to maximise sales productivity
- Short lease terms (3-5 years) and significant waitlist allows flexibility in tenant management
- Favourable lease terms



...And Steady Rental Income Growth, High Operating Profitability





Robust Revenue Model

Revenue Model:

- Rent equals higher of base rent or turnover rent
- Base rent is increased at a pre-defined rate over the lease term of 3-5 years
- Once the turnover rent exceeds base rent, the base rent is reset at turnover rent level in the subsequent year
- Healthy waitlist results in higher rentals achieved on renewals

High operating margins:

- Efficient and low cost operations
- Continual improvement in operational excellence leading to over 80% EBITDA margin
- Negligible delays in collection from customers

Omni-channel Presence Through Namshi





- Market leader in large & growing online fashion in core **GCC** markets
- Largest brand assortment with 634 brands and growing
- Preferred fashion channel, young & trendy
- High NPS (net promoter score)

Net Merchandise Value Gross Profit + 17% + 5% **Active Customers² Online Traffic** + 26% + 9%

Number of Orders + 20%

Social Media Engagement + 22%

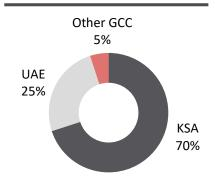
Namshi Revenues ¹ (AED Mn)

Omni-channel Presence Through Namshi (Contd.)

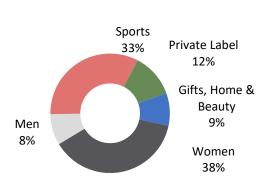




2018 Geographical Mix



2018 Category Mix



Unrivalled Product Assortment in Middle East

Prominent High Quality Fashion Brands





































Growing White Label Portfolio













Sustainability Initiatives





Sustainability is an integral part of strategic and cultural transformation at Emaar Group

Commitment to a sustainable future is focussed on three initiatives addressing energy, water and waste



Our Sustainability Initiatives



Energy

 Preserving natural resources, reducing impact on environment, reducing greenhouse gas emissions, improving air quality & limiting global climate change



Water

 Ensuring responsible consumption of our water resources through use of efficient fixtures and fittings, sustainable landscaping, selection of native specifies, improved irrigation management and water efficient cleaning equipment



Waste

- Aligning the landfill diversion target with the Dubai Municipality
- Effectively implementing waste management process across the portfolio to create high quality segregated waste that could be utilized effectively in a circular economy



Multi-format Omni-channel Growth Strategy



Leverage Superior Asset Mix & Omni-channel Presence

- Offer diverse retailing experience super-regional malls, regional malls, specialty retail, community retail centers
- Focus on constant innovations and improvements to deliver superior experiences
- Strengthen presence in existing catchments & categories
- Leverage Namshi platform to offer market extension opportunities, within UAE and across GCC region, to retailers
- Increase competitiveness and enhance customer convenience

Robust Retail Space Growth

- Well-planned extensions at The Dubai Mall to enhance customer experience
- Leverage Emaar master developments to expand community retail centres
- Grow our portfolio in local market with timely completion of upcoming retail assets
- Asset-light strategy explore to operate third-party malls under management contracts in Dubai & GCC region

Adopt Low-Risk Model For Future Expansions



Operate As Pure Rental Income Play

Pure Rental Income Play

Focus on rental income growth and cash flow generation

Minimal Development Risk

- Execute extensions & renovations at existing retail assets
- Selectively add new community centres in Emaar master developments

New Expansions

- New retail assets to be developed by Emaar Properties (independently or through Joint Ventures)
- Emaar Malls to selectively buy the retail assets post construction with significant GLA already leased out

Projects under Emaar Malls

Project Name	GLA ('000 sq.ft.)	Expected Opening
Meadows Village	c. 95	H2 2019
TDM Boulevard Expansion	c. 110	H2 2020

Other Projects being developed by Emaar Properties

Project Name	GLA ('000 sq.ft.)	Expected Opening	
TDM - Fountain View Expansion	c.169	Q3 2019	
TDM - Zabeel Expansion	c.150	Q3 2019	
Emaar South Village ¹	c. 20	Q4 2019	
Dubai Hills Mall ¹	c.2,000	H1 2020	
Dubai Expo Mall ^{1,2}	c.385	Q3 2020	

New Expansions – Strong Growth Potential







Dubai Hills Mall - Regional Shopping Mall

Superior Positioning & Offerings

- · Outdoor high-street mall with superior design & architecture
- Differentiated offerings with over 750 retail outlets, wider F&B (>24% GLA), entertainment options, loyalty programs and less focus on fashion
- Ample parking with over 7,000 spaces
- Seamlessly integrated with adjacent neighbourhood, future metro stations and adjoining hotels

Strong Catchment

- Located between Sheikh Mohammad Bin Zayed Road and Al Khail Road
- Part of Dubai Hills Estate masterplan spanning over 118 Mn sq. ft. with over 2,000 villas and 20,000 apartments
- Proximity to other upcoming residential communities –
 Mohammed Bin Rashid City District One, Akoya by Damac
- And existing communities Emirates Living, Al Barari, Al Barsha, Al Quoz, Arabian Ranches

New Expansions – Strong Growth Potential







Dubai Expo Mall – Regional Shopping Mall

Superior Positioning & Offerings

- Over 190 retail & F&B outlets.
- 1,000+ parking spaces
- Anchored by 9-screen Cinema, Family Entertainment and Hypermarket
- Excellent access & infrastructure to support the high volume of visitors

Strong Catchment

- · Located close to Expo 2020 site
- · Close proximity to Al Maktoum international airport
- Part of Emaar south masterplan, over 5,000 residential units in the immediate vicinity
- 400,000 residences within 8km distance from the mall
- Located near major highways Sheikh Mohammad Bin Zayed Road, Expo Road, Jebel Ali Road; and Dubai Metro route 2020



Q1 2019 Key Highlights



Revenues
AED 1,075 Mn
+4% YoY

EBITDA
AED 725 Mn
+3% YoY

Net Profit AED 584 Mn +7% YoY

Footfalls 36 Mn +3% YoY

Occupancy 92%

Full Acquisition of Namshi in an all-cash transaction of AED 496.9 Mn

Emaar Malls – Consolidated Result Highlights



AED Million	Emaar Malls	Namshi	Consolidated ¹
Revenue	908	167	1,075
Cost of revenue	(103)	(122)	(225)
Gross profit	805	45	850
%Gross margin	88.7%	26.9%	79.1%
Sales, marketing, general & administration expenses	(74)	(51)	(125)
EBITDA	731	(6)	725
% EBITDA margin	80.5%	-3.6%	67.4%
Depreciation and amortisation	(104)	(3)	(109)
Finance costs - net	(49)	(1)	(38)
Net Profit	578	(10)	578
Minority interest	-	-	6
Net Profit After Minority Interest	578	(10)	584
% Profit margin	63.7%	-6.0%	54.3%

Emaar Malls – Consolidated Result Highlights



AED Million	Q1 2019	Q1 2018	% Change
Revenue	1,075	1,038	4%
Cost of revenue	(225)	(225)	-
Gross profit	850	813	5%
% Gross margin	79.1%	78.3%	-
Sales, marketing, general & administration expenses	(125)	(111)	13%
EBITDA	725	702	3%
% EBITDA margin	67.4%	67.6%	-
Depreciation and amortisation	(109)	(104)	5%
Finance costs - net	(38)	(55)	(31%)
Net Profit	578	543	6%
Minority interest	6	5	20%
Net Profit After Minority Interest	584	548	7%
% Profit margin	54.3%	52.8%	-

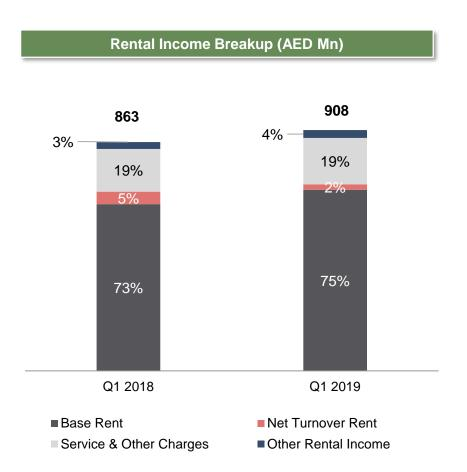
Emaar Malls Excl. Namshi – Consolidated Result Highlights

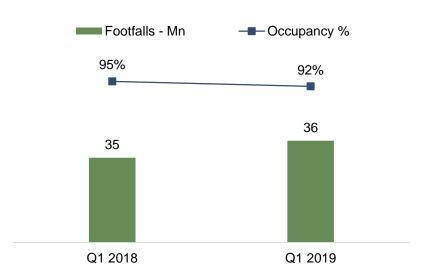


AED Million	Q1 2019	Q1 2018	% Change
Revenue	908	863	5%
Cost of revenue	(103)	(100)	3%
Gross profit	805	763	6%
% Gross margin	88.7%	88.4%	-
Sales, marketing, general & administration expenses	(74)	(55)	35%
EBITDA	731	708	3%
% EBITDA margin	80.5%	82.0%	-
Depreciation and amortisation	(104)	(100)	4%
Finance costs - net	(49)	(50)	(2%)
Net Profit	578	558	4%
% Profit margin	63.7%	64.7%	-

Emaar Malls Excl. Namshi – Consolidated Result Highlights







Key Highlights

- Footfalls grew 3% YoY to 36 Mn
- The Dubai mall witnessed launch of 12 new brands, received strong customer response during Dubai Shopping festival, Chinese New Year and Spring Fashion campaign

Emaar Malls – Consolidated Balance Sheet



	31-Mar-19		31-Dec-18	
AED Million	Carrying Value	Fair Value	Carrying Value	Fair Value
Assets				
Property plant and equipment & Investment Properties	22,366	53,285	22,390	53,285
Intangible Assets	594	594	569	569
Bank balances and cash	240	240	266	266
Trade receivables	460	460	404	404
Other receivables	526	526	503	503
Total Assets	24,186	55,105	24,132	55,027
Liabilities				
Loans and borrowings	3,833	3,833	3,924	3,924
Advances from customers	1,255	1,255	1,200	1,200
Trade and other payables	1,133	1,133	1,599	1,599
Total Liabilities	6,221	6,221	6,723	6,723
Minority Interest	-	-	147	147
Net Asset Value	17,965	48,884	17,261	48,156
Number of Shares - millions	13,014	13,014	13,014	13,014
Net Asset Value Per Share	1.38	3.76	1.33	3.70



Emaar Group Overview



MALLS



UAE Development

- Leading master plan developer in Dubai
- · JVs with GREs
- c. 37,000 residential units delivered since 2002
- Projects under construction substantially sold (~85% - Mar-19)
- 239.9 Mn sq. ft. of Land Bank in the UAE
- UAE build-to-sale business is led by Emaar Development PJSC, listed on DFM since November 2017



International Operations

- Active in 10 targeted high growth countries
- JVs with strong local partners
- c.17,000 residential units delivered since 2006
- Achieved overall sales level of 87%
- c. 1.4 Bn sq. ft. of Land Bank in key countries
- Emaar Misr is listed on the Egyptian Exchange since July 2015
- Operates Emaar Square Mall at Turkey with 1.6 mn sq. ft. GLA



Emaar Malls

- Emaar Malls PJSC is listed on DFM since October 2014
- Owner and operator of the most visited mall in the world, The Dubai Mall
- Portfolio of over 6.7 mn sq. ft of GLA in retail properties in Dubai



Emaar Hospitality

- Hotel owner and operator (20 hotels with over 4,000 keys) (includes owned as well as managed assets)
- The Address, Vida, Armani and Manzil brands.
- Upscale affordable segment under Rove Hotels (JV with Meraas)
- Owner and operator of Dubai's iconic cultural destination "Dubai Opera"
- Marked historic milestone of 50 hotel projects in its portfolio (includes both in operation and under development hotels)



Entertainment & Leasing

- Provider of premium entertainment and manager of leisure assets
- Operator of the Dubai Aquarium, Underwater Zoo, Reel Cinemas, KidZania, VR Park, Dubai Ice Rink and At The Top.
- Portfolio of over 1.2 mn sq. ft. of GLA in commercial properties in Dubai

