

Disclaimer



Emaar Malls PJSC gives notice that: The particulars of this presentation do not constitute any part of an offer or a contract.

Given that the presentation contains information based on forecasts and roll outs, all statements contained in this presentation are made without responsibility on the part of Emaar Malls PJSC, their advisors, or members of Emaar Group (including their directors, officers and employees).

None of the statements contained in this presentation is to be relied upon as a statement or representation of fact.

All parties must satisfy themselves as to the correctness of each of the statements contained in this presentation.

Emaar Malls PJSC and members of the Emaar Group do not make or give, and neither members of the Emaar Group nor any of their directors or officers or persons in their employment or advisors has any authority to make or give, any representation or warranty whatsoever in relation to this presentation.

This presentation may not be stored, copied, distributed, transmitted, retransmitted or reproduced, in whole or in part, in any form or medium without the permission of Emaar Malls PJSC.



Investment Rationale

Business Overview

Business Strategy & Outlook

Q4 & FY 2019 Results Update

Annexure





Emaar Malls at a Glance



Owns & Operates 36³ Retail Assets with GLA of 6.6 Mn sq. ft.

High Operating Margin EBITDA Margin² – 81.0%

Owner of The Dubai Mall –
Most Visited Mall in the World



136 Mn Footfall (CAGR¹ 2%) 92% Occupancy Rate

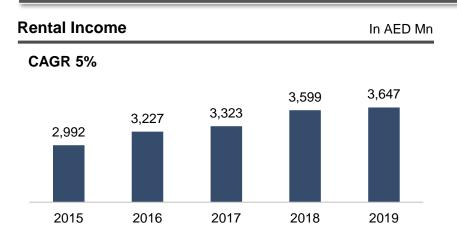
Annual Gross Rental Income AED 3,647 Mn (CAGR¹ 5%)

Omnichannel Presence through Namshi Revenues 24% CAGR¹ NMV 24% CAGR¹

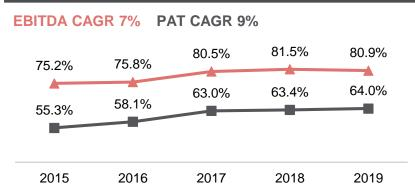
Strong Performance Track Record



Emaar Malls Delivered Consistent Growth in Challenging Market Environment over 2014 to 2018



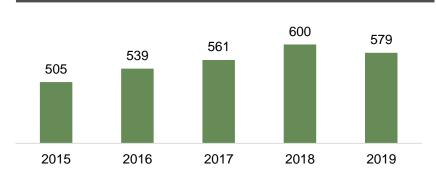
EBITDA & PAT Margin % ¹



Robust Growth in Footfalls...



Along with Steady Increase in Avg. Rent psf. (AED)



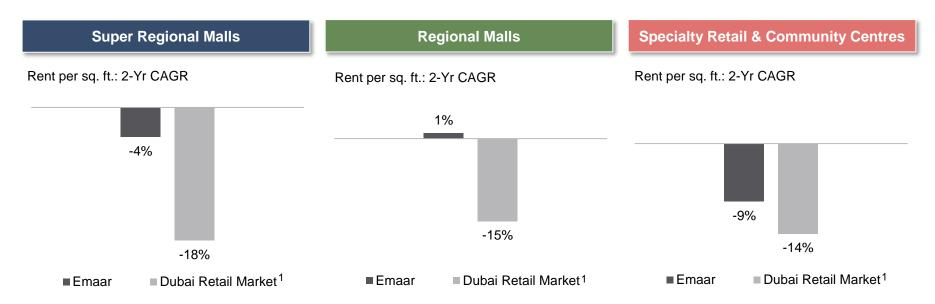
Consistently Outperformed the Retail Market



Emaar Malls Outperformed Dubai Retail Market over 2018-2019

Retailer's Flight to Quality - Emaar Malls are the top choice for retailers in a difficult environment

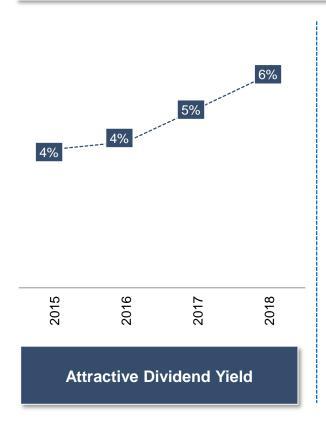
- ✓ Well-established presence, superior positioning, strong footfalls
- ✓ Benefits of Emaar's integrated master developments protection, convenience and proximity

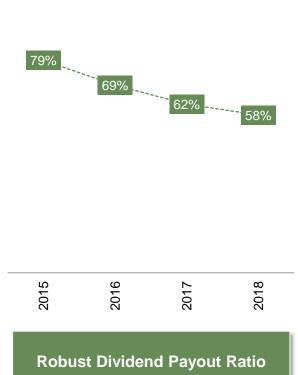


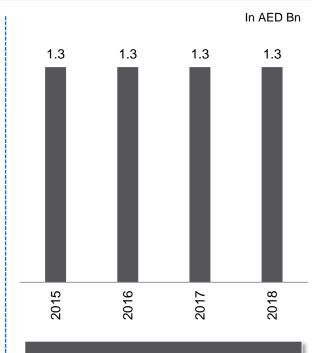
Healthy Dividend Payout



Strong Track Record and Proven Expertise To Generate Healthy, Predictable And Sustainable Returns







AED 5.2 Bn Cumulative Dividends declared over 2015-2018

Comfortable Leverage and Credit Profile



Solid Credit Profile with very Comfortable Leverage and Significant Debt Coverage

AED Million	Dec 2018	Dec 2019
Debt	3,924	3,524
Cash	266	195
Net Debt	3,658	3,329
Equity	17,408	18,361
Total Assets	24,132	24,240
NAV (Fair Value)	48,156	48,307

Key Ratios	Dec 2018	Dec 2019
Debt / NAV	0.08	0.07
Debt / Equity	0.23	0.19
Debt / Total Assets	0.16	0.15
Net Debt / EBITDA ¹	1.27	1.14
EBITDA / Interest ²	8.91	13.87

Available Undrawn Facility as on December-19:

USD 1.8 Bn (AED 6.6 Bn)

Debt Maturity (Borrowing Cost %):

- 3- Year RCF: obtained in Dec-18; Borrowing Rate: 3M LIBOR + 1.25%
- Sukuk: maturing in June 2024; Borrowing Rate: 4.564%

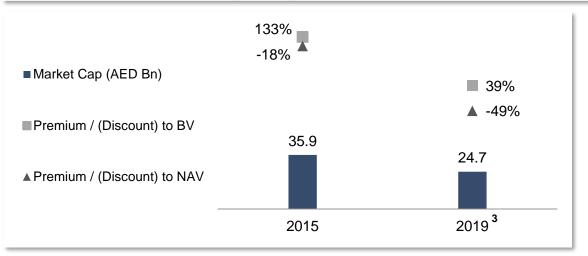
Credit rating:

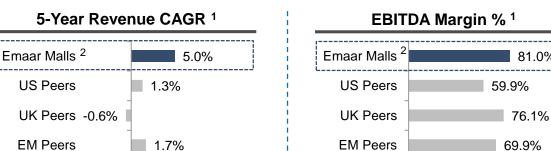
BBB-/Baa2

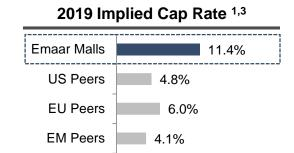
Best-in-Class Retail Assets, Trading at Discount to NAV



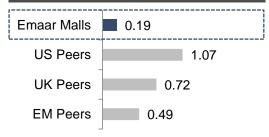
Emaar Malls is Trading at Significant Discount to its NAV despite Superior Financial Metrics













Preferred Gateway to Dubai's Consumerism for Aspiring Retailers and Brands



Diverse Retailing Formats with Superior Design & Architecture

- Super-regional malls, regional malls, specialty retail, community retail
- Cater to retailers & brands of different size, scale and offerings
- Differentiated mall design, efficient sizing and zoning
- Experienced property management

Strong Positioning & Established Presence

- Prime urban location, strong local market positioning, robust footfalls
- Mature catchment created by Emaar's integrated master developments
- Better connectivity and convenience
- Diverse category mix and tenant mix evolving with customer and retailer needs

Experiential Retailing Along with Leisure & Entertainment

- Augmented retailing experience
- Wide range of choice across aspirational brands, product categories, F&B, leisure
- Diverse family & entertainment attractions
- Regular marketing / activation events to enhance customer engagement
- Ongoing upgradations in movie experience with platinum suite

Established Portfolio with Diverse Retailing Formats...



Retail Assets	Division	Total GLA ('000 sq. ft.)	Location & Catchment	Key Highlights
The Dubai Mall (Incl. FAE)	Super Regional Mall	4,198	 Downtown Dubai – 500 acre flagship mega- development Situated next to Burj Khalifa 	 World renowned shopping & entertainment destination 1,200+ stores, leading retailers, marquee global brands Major tourist attractions – At The Top, Dubai Aquarium & Underwater Zoo, KidZania, Reel Cinemas, VR Park, Ice Rink
Dubai Marina Mall (Incl. Pier 7)	Regional Mall	417	Dubai Marina – 1,500 acre master integrated development	 140+ outlets, high street fashion brands, aspirational boutique fashion, 6-screen Reel Cinemas, 7-storey Gourmet Tower (Pier 7)
Souk Al Bahar	Speciality	187	Situated next to the Dubai Fountain and Burj Khalifa	Arabesque fine dining, shopping, entertainment experience
Gold & Diamond Park	Retail	529	Located on prime Sheikh Zayed Road	Destination for world's finest gold & diamond jewellery & accessories
Other Centres (29 centres)	Community Integrated Retail	1,244	Emaar's residential developments	 Facilities and offerings for residents Neighbourhood venue for convenience shopping, dining and social interaction

...With an Appealing Design & Architecture











... Complemented by Fascinating Entertainment Avenues











Featuring world's largest acrylic viewing panels







Featuring UAE's largest 26-screen laser megaplex

Dubai Ice Rink Olympic-sized ice-skating & events venue

Focus on Digitalisation for Enhanced Customer Service...



THE DUBAI MALL APP 2.0 - CORE FEATURES

Digital Initiatives taken at The Dubai Mall –

- ✓ Recently launched The Dubai Mall App 2.0
- ✓ Complimentary Delivery Service
- Leveraging customer data analytics to better understand customer buying behaviour, taste and preferences



YOU SHOP. WE DELIVER.



Complimentary Delivery Service

Call 800-DUBAIMALL or enquire at The Dubai Mall Guest Services Desk for more details

DUBAI MALL

...With Active Marketing Events for Better Customer Engagement





Emirates Skywards Miles Loyalty Program at The Dubai Mall

- Members 287 k
- Spend captured since inception AED 3,330 Mn
- Number of transactions since inception 1,882 k
- Number of miles awarded since inception 871 Mn

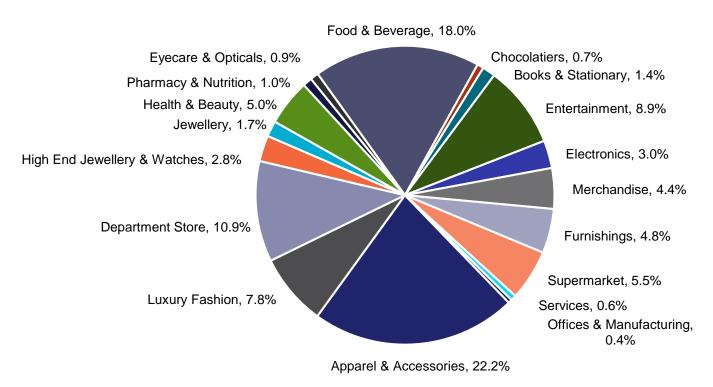


Diversified Tenant Mix & Category Mix...



Diverse Retailers And Marquee Brands With Many Having Exclusive Presence At Emaar Malls

2019 Category Mix - % GLA

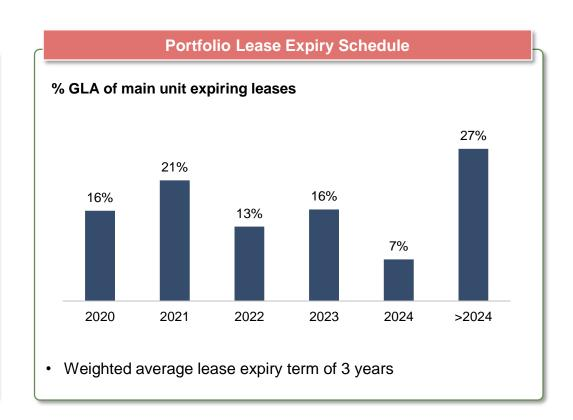


Active Tenant & Space Management with Healthy Lease Renewals...



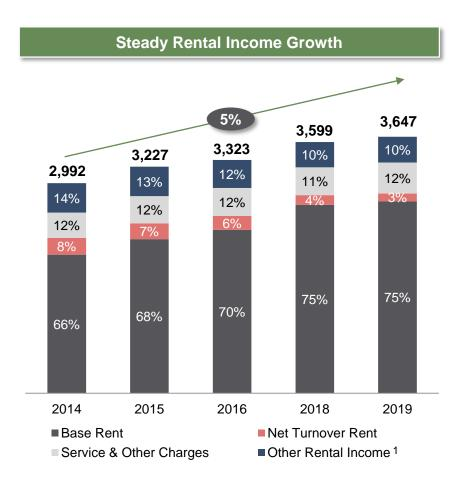
Active Tenant Management

- Meet changing retail trends and evolving consumer needs
- Offer innovative & fresh retail concepts
- Tenant re-zoning & re-sizing to maximise sales productivity
- Short lease terms (3-5 years) and significant waitlist allows flexibility in tenant management
- Favourable lease terms



...And Steady Rental Income Growth, High Operating Profitability





Robust Revenue Model

Revenue Model:

- Rent equals higher of base rent or turnover rent
- Base rent is increased at a pre-defined rate over the lease term of 3-5 years
- Once the turnover rent exceeds base rent, the base rent is reset at turnover rent level in the subsequent year
- Healthy waitlist results in higher rentals achieved on renewals

High operating margins:

- Efficient and low cost operations
- Continual improvement in operational excellence leading to over 80% EBITDA margin
- Negligible delays in collection from customers

Omni-channel Presence Through Namshi





- Market leader in large & growing online fashion in core **GCC** markets
- Largest brand assortment with 634 brands and growing
- Preferred fashion channel, young & trendy
- High NPS (net promoter score)

Net Merchandise Value ² + 20%

Gross Profit 2 + 12%

Active Customers ² + 21.5%

Online Traffic ² + 2%

Number of Orders ² + 38%

Social Media Engagement + 73%

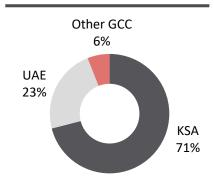
Namshi Revenues ¹ (AED Mn)

Omni-channel Presence Through Namshi (Contd.)

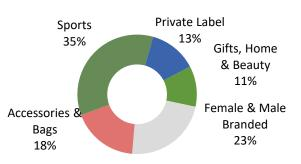




2019 Geographical Mix



2019 Category Mix



Unrivalled Product Assortment in Middle East

Prominent High Quality Fashion Brands





































Growing White Label Portfolio













Sustainability Initiatives





Sustainability is an integral part of strategic and cultural transformation at Emaar Group

Commitment to a sustainable future is focussed on three initiatives addressing energy, water and waste



Our Sustainability Initiatives



Energy

 Preserving natural resources, reducing impact on environment, reducing greenhouse gas emissions, improving air quality & limiting global climate change



Water

 Ensuring responsible consumption of our water resources through use of efficient fixtures and fittings, sustainable landscaping, selection of native specifies, improved irrigation management and water efficient cleaning equipment



Waste

- Aligning the landfill diversion target with the Dubai Municipality
- Effectively implementing waste management process across the portfolio to create high quality segregated waste that could be utilized effectively in a circular economy



Multi-format Omni-channel Growth Strategy



Leverage Superior Asset Mix & Omni-channel Presence

- · Offer diverse retailing experience super-regional malls, regional malls, specialty retail, community retail centers
- Focus on constant innovations and improvements to deliver superior experiences
- Strengthen presence in existing catchments & categories
- · Leverage Namshi platform to offer market extension opportunities, within UAE and across GCC region, to retailers
- · Increase competitiveness and enhance customer convenience

Robust Retail Space Growth

- · Well-planned extensions at The Dubai Mall to enhance customer experience
- Leverage Emaar master developments to expand community retail centres
- Grow our portfolio in local market with timely completion of upcoming retail assets
- Asset-light strategy explore to operate third-party malls under management contracts in Dubai & GCC region

Adopt Low-Risk Model For Future Expansions



Operate As Pure Rental Income Play

Pure Rental Income Play

Focus on rental income growth and cash flow generation

Minimal Development Risk

- Execute extensions & renovations at existing retail assets
- Selectively add new community centres in Emaar master developments

New Expansions

- New retail assets to be developed by Emaar Properties (independently or through Joint Ventures)
- Emaar Malls to selectively buy the retail assets post construction with significant GLA already leased out

Projects under Emaar Malls

Project Name	GLA ('000 sq.ft.)	Expected Opening
Meadows Village	c. 95	H2 2020
TDM Boulevard Expansion	c. 110	H2 2020

Other Projects being developed by Emaar Properties

Project Name	GLA ('000 sq.ft.)	Expected Opening
TDM - Fountain View Expansion	c.169	H2 2020
Dubai Hills Mall ¹	c.2,000	H2 2020
Dubai Expo Mall ^{1,2}	c.385	H2 2020

New Expansions – Strong Growth Potential







Dubai Hills Mall - Regional Shopping Mall

Superior Positioning & Offerings

- · Outdoor high-street mall with superior design & architecture
- Differentiated offerings with over 550 retail outlets, wider F&B (>24% GLA), entertainment options, loyalty programs and less focus on fashion
- · Ample parking with over 7,000 spaces
- Seamlessly integrated with adjacent neighbourhood, future metro stations and adjoining hotels

Strong Catchment

- Located between Sheikh Mohammad Bin Zayed Road and Al Khail Road
- Part of Dubai Hills Estate masterplan spanning over 118 Mn sq. ft. with over 2,000 villas and 20,000 apartments
- Proximity to other upcoming residential communities –
 Mohammed Bin Rashid City District One, Akoya by Damac
- And existing communities Emirates Living, Al Barari, Al Barsha, Al Quoz, Arabian Ranches

New Expansions – Strong Growth Potential







Dubai Expo Mall – Regional Shopping Mall

Superior Positioning & Offerings

- Over 190 retail & F&B outlets
- 1,000+ parking spaces
- Anchored by 9-screen Cinema, Family Entertainment and Hypermarket
- Excellent access & infrastructure to support the high volume of visitors

Strong Catchment

- · Located close to Expo 2020 site
- · Close proximity to Al Maktoum international airport
- Part of Emaar south masterplan, over 5,000 residential units in the immediate vicinity
- 400,000 residences within 8km distance from the mall
- Located near major highways Sheikh Mohammad Bin Zayed Road, Expo Road, Jebel Ali Road; and Dubai Metro route 2020



FY 2019 Key Highlights



Revenues
AED 4,673 Mn
+5% YoY

EBITDA
AED 2,914 Mn
+1% YoY

Net Profit AED 2,280 Mn +4% YoY

Footfalls ~136 Mn

Occupancy 92%

Namshi Revenues
AED 1,028 Mn
+12% YoY

Emaar Malls – Result Highlights



AED Million	Emaar Malls	Namshi	Consolidated ¹
Revenue	3,647	1,028	4,673
Cost of revenue	(422)	(820)	(1,241)
Gross profit	3,225	209	3,432
% Gross margin	88.4%	20.3%	73.4%
Sales, marketing, general & administration expenses	(281)	(245)	(526)
Gain on disposal of assets held for sale ²	8	-	8
EBITDA	2,952	(36)	2,914
%EBITDA margin	80.9%	-3.5%	62.4%
Depreciation and amortisation	(418)	(15)	(443)
Finance costs - net	(200)	(4)	(191)
Net Profit	2,334	(55)	2,280
Minority interest	-	-	6
Net Profit After Minority Interest	2,334	(55)	2,286
%Profit margin	64.0%	-5.4%	48.9%

Presented after intra-group consolidation adjustments

Emaar Malls – Consolidated Result Highlights



AED Million	Q4 2019	Q4 2018	% Change	FY 2019	FY 2018	% Change
Revenue	1,261	1,214	4%	4,673	4,446	5%
Cost of revenue	(398)	(304)	31%	(1,241)	(1,082)	15%
Gross profit	863	910	(5%)	3,432	3,364	2%
% Gross margin	68.4%	75.0%	-	73.4%	75.7%	
Sales, marketing, general & administration expenses	(149)	(156)	(4%)	(526)	(522)	1%
Gain on disposal of assets held for sale ¹	-	-	-	8	48	(83%)
EBITDA	714	754	(5%)	2,914	2,890	1%
% EBITDA margin	56.6%	62.1%	-	62.4%	65.0%	
Depreciation and amortisation	(113)	(113)	-	(443)	(455)	(3%)
Finance costs - net	(47)	(61)	(23%)	(191)	(235)	(19%)
Net Profit	554	580	(4%)	2,280	2,200	4%
Minority interest		11	(100%)	6	30	(80%)
Net Profit After Minority Interest	554	591	(6%)	2,286	2,230	3%
% Profit margin	43.9%	48.7%	-	48.9%	50.2%	

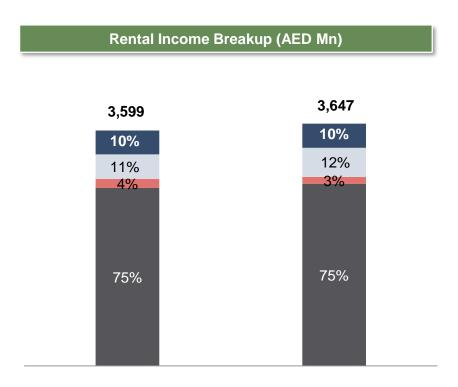
Emaar Malls Excl. Namshi – Result Highlights



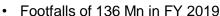
AED Million	Q4 2019	Q4 2018	% Change	FY 2019	FY 2018	% Change
Revenue	922	973	(5%)	3,647	3,599	1%
Cost of revenue	(112)	(104)	8%	(422)	(440)	(4%)
Gross profit	810	869	(7%)	3,225	3,159	2%
% Gross margin	87.9%	89.3%	-	88.4%	87.8%	
Sales, marketing, general & administration expenses	(82)	(98)	(16%)	(281)	(273)	3%
Gain on disposal of assets held for sale ¹		-	-	8	48	(83%)
EBITDA	728	771	(6%)	2,952	2,934	1%
% EBITDA margin	79.0%	79.2%	-	80.9%	81.5%	
Depreciation and amortisation	(105)	(108)	(3%)	(418)	(440)	(5%)
Finance costs - net	(46)	(55)	(16%)	(200)	(213)	(6%)
Net Profit	577	608	(5%)	2,334	2,281	2%
% Profit margin	62.6%	62.5%	-	64.0%	63.4%	

Emaar Malls Excl. Namshi – Consolidated Result Highlights









■ Footfalls - Mn

93%

136

 The Dubai Mall Zabeel Extension¹ added over 3,000 parking spaces while also enhancing connectivity and convenience for visitors of The Dubai Mall

Occupancy %

92%

136

FY 2019

■ Rent Breakup

■ Base Rent

Emaar Malls – Consolidated Balance Sheet



	31-Dec-	19	31-Dec-18		
AED Million	Carrying Value	Fair Value	Carrying Value	Fair Value	
Assets					
Property plant and equipment & Investment Properties	22,369	52,315	22,390	53,285	
Intangible Assets & Right to Use Assets	567	567	569	569	
Bank balances and cash	195	195	266	266	
Trade receivables	499	499	404	404	
Other receivables	596	596	503	503	
Total Assets	24,225	54,172	24,132	55,027	
Liabilities					
Loans and borrowings	3,524	3,524	3,924	3,924	
Advances from customers	1,187	1,187	1,200	1,200	
Trade and other payables	1,168	1,168	1,599	1,599	
Total Liabilities	5,879	5,879	6,723	6,723	
Minority Interest	-	-	147	147	
Net Asset Value	18,347	48,293	17,261	48,156	
Number of Shares - millions	13,014	13,014	13,014	13,014	
Net Asset Value Per Share	1.41	3.71	1.33	3.70	



Emaar Group Overview



MALLS



UAE Development

- Leading master plan developer in Dubai
- · JVs with GREs
- c. Over 42,000 residential units delivered since 2002
- Projects under construction substantially sold (~84%)
- 343.75 Mn sq. ft. of Land Bank in the UAE
- UAE build-to-sale business is led by Emaar Development PJSC, listed on DFM since November 2017



International Operations

- Active in 10 targeted high growth countries
- JVs with strong local partners
- c.20,970 residential units delivered since 2006
- Achieved overall sales level of 87%
- c. 1.4 Bn sq. ft. of Land Bank in key countries
- Emaar Misr is listed on the Egyptian Exchange since July 2015
- Operates Emaar Square Mall at Turkey with 1.6 mn sq. ft. GLA



Emaar Malls

- Emaar Malls PJSC is listed on DFM since October 2014
- Owner and operator of the most visited mall in the world, The Dubai Mall
- Portfolio of over 7.0 mn sq. ft of GLA in retail properties in Dubai



Emaar Hospitality

- Hotel owner and operator (23 hotels with over 5,237 keys) (includes owned as well as managed assets)
- The Address, Vida, Armani and Manzil brands.
- Upscale affordable segment under Rove Hotels (JV with Meraas)
- Owner and operator of Dubai's iconic cultural destination "Dubai Opera"
- Marked historic milestone of 50 hotel projects in its portfolio (includes both in operation and under development hotels)



Entertainment & Leasing

- Provider of premium entertainment and manager of leisure assets
- Operator of the Dubai Aquarium, Underwater Zoo, Reel Cinemas, KidZania, VR Park, Dubai Ice Rink and At The Top.
- Portfolio of over 1.2 mn sq. ft. of GLA in commercial properties in Dubai

